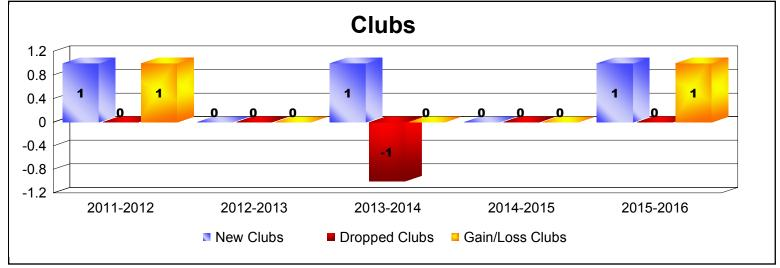
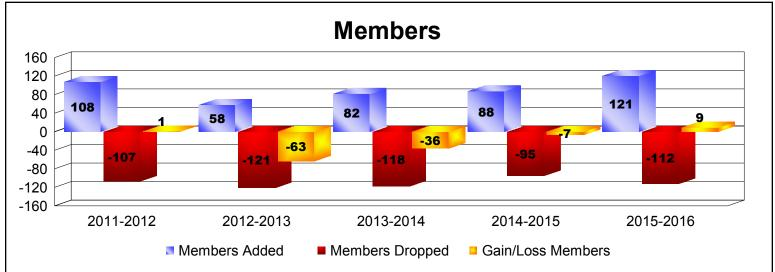
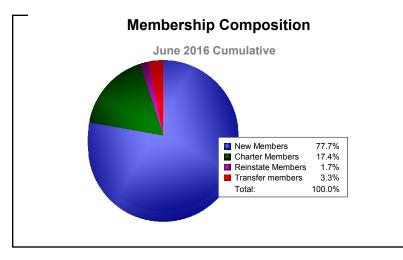
District 109 A

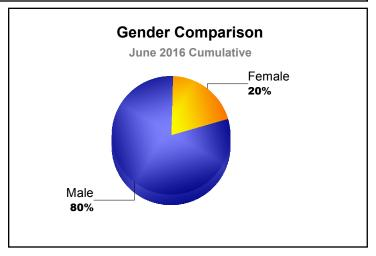
As of June 2016 Cumulative

Year	New Clubs	Dropped Clubs	Gain/ Loss Clubs	New Members	Charter Members	Reinstate Members	Transfer Members	Total Member Added	Total Members Dropped	Gain/ Loss Members
2011-2012	1	0	1	77	25	2	4	108	-107	1
2012-2013	0	0	0	52	0	5	1	58	-121	-63
2013-2014	1	-1	0	44	35	1	2	82	-118	-36
2014-2015	0	0	0	81	2	0	5	88	-95	-7
2015-2016	1	0	1	94	21	2	4	121	-112	9
Average	1	0	0	70	17	2	3	91	-111	-19









MBR0065 Page 1 of 1 9/15/2016 10:42:39AM